
## TECHNICAL DATA SHEET





Description: 800 W/H 2-Drawer Unit & Basin 4



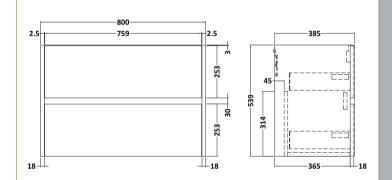
## ckaging Details rcode: 5056462650852

## TECHNICAL DATA SHEET

ROXOR

Sales Code: NPH826





Product Dimensions	
Height (mm):	539
Width (mm):	800
Depth (mm):	385
Nett Weight (kg):	24.5
Packaging Dimensions	
Height (mm):	560
Width (mm):	820
Depth (mm):	405
Gross Weight (kg):	25
Packaging Data	
Box Colour:	Brown Cardboard Box
Box Qty:	1
Label Size:	100 x 50
Label Colour:	White Label
Label Qty:	2
Outer Box Dimensions (If A	Applicable)
Height (mm):	11 7
Width (mm):	
Depth (mm):	
Gross Weight (kg):	
Barcode:	5056462670812
Product Details	
Country of Origin:	United Kingdom
Fitting Instruction:	No
CE & UKCA	N/A
FSC Certified Materials:	Yes
Colour:	Halifax Oak
Construction Method:	Cam & Wood Dowel
Construction Type:	Rigid
Cabinet Finish:	MFC Textured Woodgrain
Fascia Finish:	MFC Textured Woodgrain
Cabinet Thickness (mm):	18
Fascia Thickness (mm):	18
Drawer Included:	Yes
Drawer Type:	80mm High Metal S/C Inc Galler
No of Shelves:	0
Hinge Type:	Not Applicable
Hinge Included:	No
Adjustable Legs:	No
Fixings Included:	Yes
Handle Style:	Not Applicable
Waste Shroud:	Yes
Handle Included:	No, Not Required
Handle Type:	Handless

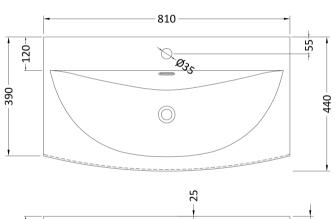
## TECHNICAL DATA SHEET

ROXOR

Sales Code: NVM045

**Description:** 800 Curved Basin 1Th







<b>Product Dime</b>	nsions
Height (mm):	160
Width (mm):	810
Depth (mm):	440
Nett Weight (kg)	: 15
Packaging Dir	nensions
Height (mm):	190
Width (mm):	830
Depth (mm):	415
Gross Weight (kg	s): 15.5
Packaging Da	ta
Box Colour:	Brown Cardboard Box
Box Qty:	1
Label Size:	100 x 50
Label Colour:	White Label
Label Qty:	2
<b>Outer Box Dir</b>	nensions (If Applicable)
Height (mm):	
Width (mm):	
Depth (mm):	
Gross Weight (kg	3):
Barcode:	5056462620978
<b>Product Detai</b>	ls
Country of Origin	n: China
Fitting Instruction	
Certification: CE	E & UKCA: No WRAS: N/A WRAS No: N/A
Product Material	Vitreous China
Fixing Supplied:	No
Pans/Bidets:	Trap Style: Not Applicable Includes Seat: Not Applicable
Seats:	Seat Type: Not Applicable Material: Not Applicable
	Function: Not Included Hinge Type: Not Relevant
	Hinge Material: Not Applicable
Cisterns:	Operating Type: Not Applicable Fittings: None Included
	Lever Type: Not Applicable
Basins:	Tap Hole: One Taphole Chain Stay Hole: No
	Template: Not Required Waste Type Req: Slotted
	Overflow Inc: Not Applicable Overflow Cover: Yes
	Inner Bowl Depth (mm): 125mm