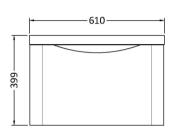
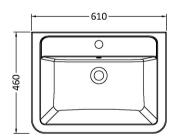
## TECHNICAL DATA SHEET

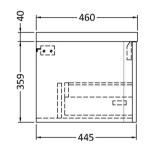
## ROXOR

Sales Code: LUN105A Description: 600 W/H 1-Drawer Unit & Ceramic Basin








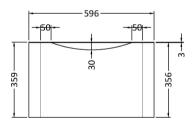


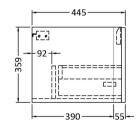
## **Packaging Details**

Barcode: 5056462644431

Sales Code: SML194 Description: 600 W/H Single Drawer Unit





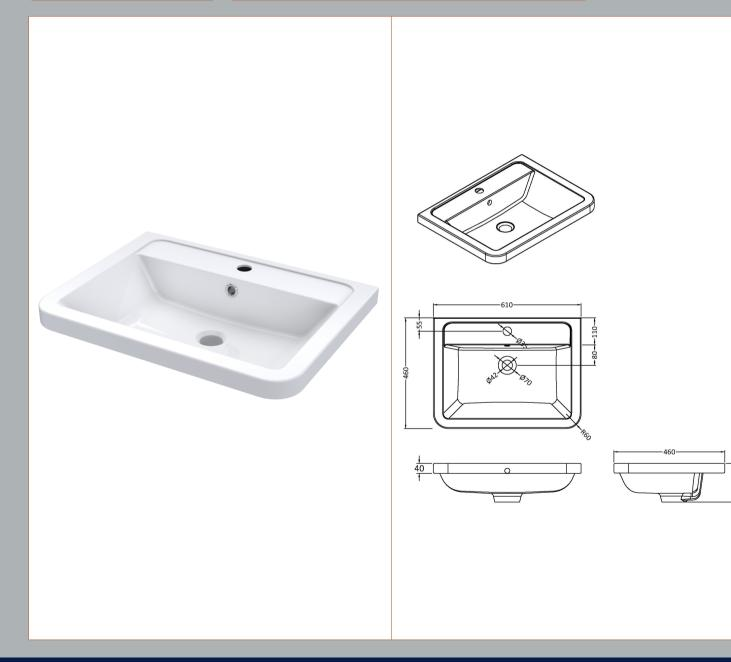


Handle Type:

| <b>Product Dimensions</b>       |                                |
|---------------------------------|--------------------------------|
| Height (mm):                    | 359                            |
| Width (mm):                     | 596                            |
| Depth (mm):                     | 445                            |
| Nett Weight (kg):               | 21.5                           |
| Packaging Dimensions            |                                |
| Height (mm):                    | 400                            |
| Width (mm):                     | 640                            |
| Depth (mm):                     | 480                            |
| Gross Weight (kg):              | 22                             |
| Packaging Data                  |                                |
| Box Colour:                     | Brown Cardboard Box - Printed  |
| Box Qty:                        | 1                              |
| Label Size:                     | 100 x 50                       |
| Label Colour:                   | White Label                    |
| Label Qty:                      | 2                              |
| <b>Outer Box Dimensions (If</b> | Applicable)                    |
| Height (mm):                    |                                |
| Width (mm):                     |                                |
| Depth (mm):                     |                                |
| Gross Weight (kg):              |                                |
| Barcode:                        | 5056462694467                  |
| <b>Product Details</b>          |                                |
| Country of Origin:              | China                          |
| Fitting Instruction:            | No                             |
| CE & UKCA:                      | N/A                            |
| FSC Certified Materials:        | Yes                            |
| Colour:                         | Satin White                    |
| Construction Method:            | Cam & Wood Dowel               |
| Construction Type:              | Rigid                          |
| Cabinet Finish:                 | MFC Painted Matt               |
| Fascia Finish:                  | Mdf Painted Matt               |
| Cabinet Thickness (mm):         | 18                             |
| Fascia Thickness (mm):          | 18                             |
| Drawer Included:                | Yes                            |
| Drawer Type:                    | 80mm High Metal S/C Inc Galler |
| No of Shelves:                  | 0                              |
| Hinge Type:                     | Not Applicable                 |
| Hinge Included:                 | Not Applicable                 |
| Adjustable Legs:                | No                             |
| Fixings Included:               | Yes                            |
| Handle Style:                   | Contemporary                   |
| Waste Shroud:                   | Yes                            |
| Handle Included:                | Yes                            |

Inset

Sales Code: CBM003 Description: Ceramic Basin 610X460



| Product Dime        | ncions   |
|---------------------|--|
| Height (mm):        | 450  |
| Width (mm):         | 600  |
| Depth (mm):         | 157  |
| Nett Weight (kg):   |  |
| Packaging Din       |  |
| Height (mm):        | 470  |
| Width (mm):         | 640  |
| Depth (mm):         | 167  |
| Gross Weight (kg    |  |
| Packaging Dat       |  |
| Box Colour:         | Brown Cardboard Box - Printed                            |
| Box Qty:            | 1  |
| Label Size:         | 100 x 50   |
| Label Colour:       | White Label  |
| Label Oty:          | 2  |
|                     | nensions (If Applicable)                                 |
| Height (mm):        | inclisions (11 reppiedate)                               |
| Width (mm):         |  |
| Depth (mm):         |  |
| Gross Weight (kg    | ·):  |
| Barcode:            | 5056211875789  |
| Product Detail      |  |
| Country of Origin   | n: China   |
| Fitting Instruction |  |
| Certification: CE   | & UKCA: No WRAS: N/A WRAS No: N/A                        |
| Product Material:   | Vitreous China   |
| Fixing Supplied:    | No   |
|                     |  |
| Pans/Bidets:        | Trap Style: Not Applicable Includes Seat: Not Applicable |
| Seats:              | Seat Type: Not Applicable Material: Not Applicable       |
| - Settes:           | Function: Not Applicable Hinge Type: Not Applicable      |
|                     | Hinge Material: Not Applicable                           |
|                     | 5. We we not predate                                     |
| Cisterns:           | Operating Type: Not Applicable Fittings: Not Applicable  |
| Cisterns.           | Lever Type: Not Applicable                               |
|                     | Level Type. Not applicable                               |
| Basins:             | Tap Hole: One Taphole Chain Stay Hole: No                |
|                     | Template: Not Required Waste Type Req: Slotted           |
|                     | Overflow Inc: Yes Overflow Cover: Yes                    |
|                     | Inner Bowl Depth (mm): 110mm                             |
|                     |  |