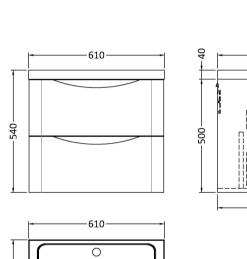
TECHNICAL DATA SHEET

ROXOR

Sales Code: LUN1402A Description: 600 W/H 2-Drawer Unit & Ceramic Basin





 \bigcirc

460

-450-

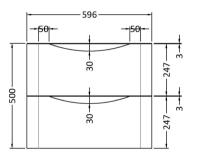
- 445 -

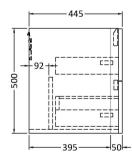
Packaging Details

Barcode: 5056462645827

Sales Code: SML1493 Description: 600 W/H 2-Drawer Unit







Handle Included:

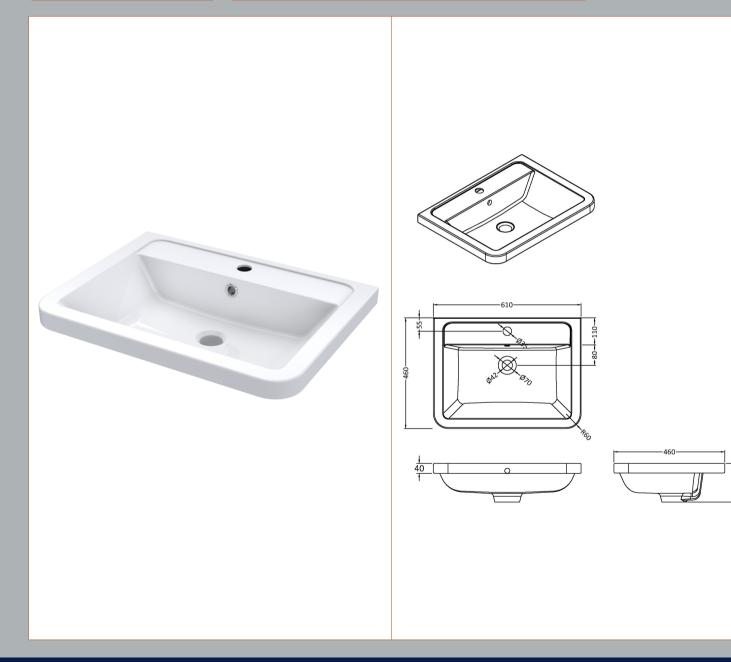
Handle Type:

Product Dimensions Height (mm):	500
Width (mm):	596
Depth (mm):	445
lett Weight (kg):	26.5
ackaging Dimensions	20.3
	540
Height (mm): Vidth (mm):	640
Depth (mm):	480
Gross Weight (kg):	27
	21
Packaging Data	David Cardle and David District
Box Colour:	Brown Cardboard Box - Printed
Box Qty:	1 100 x 50
abel Size:	100 x 50 White Label
abel Colour:	White Label
abel Qty:	
Outer Box Dimensions (If	Applicable)
leight (mm):	
/idth (mm):	
Pepth (mm):	
Gross Weight (kg):	
arcode:	5056462694559
roduct Details	
ountry of Origin:	China
itting Instruction:	No
E & UKCA:	N/A
SC Certified Materials:	Yes
Colour:	Satin Soft Black
Construction Method:	Cam & Wood Dowel
Construction Type:	Rigid
Cabinet Finish:	MFC Painted Matt
ascia Finish:	Mdf Painted Matt
Cabinet Thickness (mm):	18
ascia Thickness (mm):	18
Drawer Included:	Yes
Orawer Type:	80mm High Metal S/C Inc Galler
o of Shelves:	0
inge Type:	Not Applicable
inge Included:	Not Applicable
djustable Legs:	No
ixings Included:	Yes
Iandle Style:	Contemporary
/aste Shroud:	Yes

Yes

Inset

Sales Code: CBM003 Description: Ceramic Basin 610X460



Product Dime	ncions
Height (mm):	450
Width (mm):	600
Depth (mm):	157
Nett Weight (kg):	
Packaging Din	
Height (mm):	470
Width (mm):	640
Depth (mm):	167
Gross Weight (kg	
Packaging Dat	
Box Colour:	Brown Cardboard Box - Printed
Box Qty:	1
Label Size:	100 x 50
Label Colour:	White Label
Label Oty:	2
	nensions (If Applicable)
Height (mm):	inclisions (11 reppiedate)
Width (mm):	
Depth (mm):	
Gross Weight (kg).
Barcode:	5056211875789
Product Detail	
Country of Origin	n: China
Fitting Instruction	
Certification: CE	& UKCA: No WRAS: N/A WRAS No: N/A
Product Material:	Vitreous China
Fixing Supplied:	No
Pans/Bidets:	Trap Style: Not Applicable Includes Seat: Not Applicable
Seats:	Seat Type: Not Applicable Material: Not Applicable
- Settes:	Function: Not Applicable Hinge Type: Not Applicable
	Hinge Material: Not Applicable
	5. We we not predate
Cisterns:	Operating Type: Not Applicable Fittings: Not Applicable
Cisterns.	Lever Type: Not Applicable
	Level Type. Not applicable
Basins:	Tap Hole: One Taphole Chain Stay Hole: No
	Template: Not Required Waste Type Req: Slotted
	Overflow Inc: Yes Overflow Cover: Yes
	Inner Bowl Depth (mm): 110mm