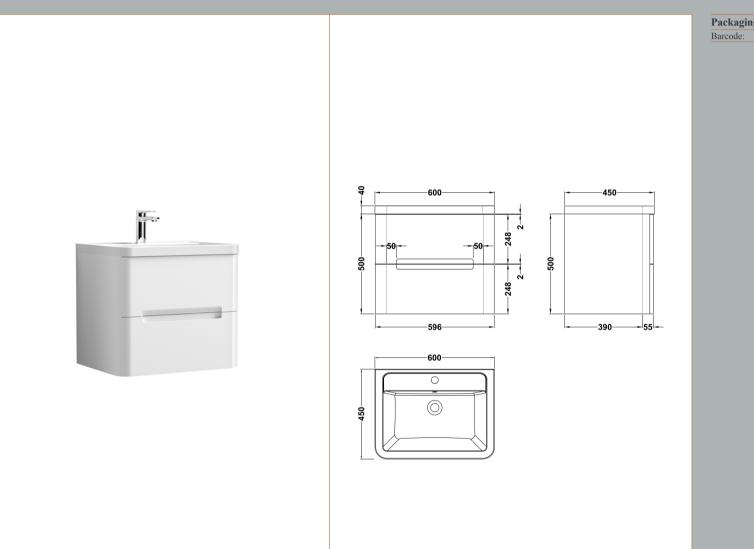
TECHNICAL DATA SHEET



Sales Code: PAR102A

Description: 600 W/H 2-Drawer Unit & Basin



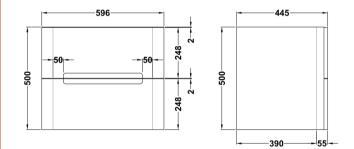
Packaging DetailsBarcode:5056211892816

ROXOR

Sales Code: PAR193

Description: 600 W/H 2-Drawer Unit





Product Dimensions	
Height (mm):	500
Width (mm):	596
Depth (mm):	445
Nett Weight (kg):	26.5
Packaging Dimensions	
Height (mm):	540
Width (mm):	640
Depth (mm):	480
Gross Weight (kg):	27
Packaging Data	
Box Colour:	Brown Cardboard Box - Printed
Box Qty:	1
Label Size:	100 x 50
Label Colour:	White Label
Label Qty:	2
Outer Box Dimensions (If A	(pplicable)
Height (mm):	
Width (mm):	
Depth (mm):	
Gross Weight (kg):	
Barcode:	5056211887973
Product Details	
Country of Origin:	China
Fitting Instruction:	No
CE & UKCA [.]	N/A
FSC Certified Materials:	Yes
Colour:	Satin White
Construction Method:	Cam & Wood Dowel
Construction Type:	Rigid
Cabinet Finish:	MFC Painted Matt
Fascia Finish:	Mdf Painted Matt
Cabinet Thickness (mm):	18
Fascia Thickness (mm):	18
Drawer Included:	Yes
Drawer Type:	80mm High Metal S/C Inc Galler
No of Shelves:	0
Hinge Type:	Not Applicable
Hinge Included:	Not Applicable
Adjustable Legs:	No
Fixings Included:	Yes
Handle Style:	Contemporary
Waste Shroud:	Yes
Handle Included:	Yes
Handle Type:	Inset

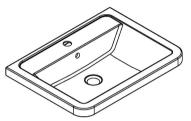
TECHNICAL DATA SHEET

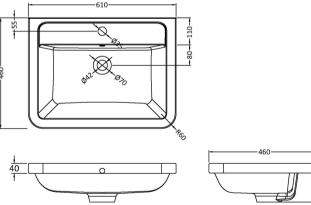
ROXOR

Sales Code: CBM003

Description: Ceramic Basin 610X460







Product Dime			
Height (mm):	450		
Width (mm):	600		
Depth (mm):	157		
Nett Weight (kg):			
Packaging Din	nensions		
Height (mm):	470		
Width (mm):	640		
Depth (mm):	167		
Gross Weight (kg			
Packaging Dat			
Box Colour:	Brown Cardboard Box - Printed		
Box Qty:	1		
Label Size:	100 x 50		
Label Colour:	White Label		
Label Qty:	2		
	nensions (If Applicable)		
Height (mm):			
Width (mm):			
Depth (mm):			
Gross Weight (kg			
Barcode:	5056211875789		
Product Detai	S		
Country of Origin			
Fitting Instruction			
Certification: CE			
Product Material:	Vitreous China		
Fixing Supplied:	No		
Pans/Bidets:	Trap Style: Not Applicable Includes Seat: Not Applicable		
Seats:	Seat Type: Not Applicable Material: Not Applicable		
Seats	Function: Not Applicable Hinge Type: Not Applicable		
	Hinge Material: Not Applicable		
Cisterns:	Operating Type: Not Applicable Fittings: Not Applicable		
015001115.	Lever Type: Not Applicable		
Basins:	Tap Hole: One Taphole Chain Stay Hole: No		
	Template: Not Required Waste Type Reg: Slotted		
	Overflow Inc: Yes Overflow Cover: Yes		
	Inner Bowl Depth (mm): 110mm		