TECHNICAL DATA SHEET



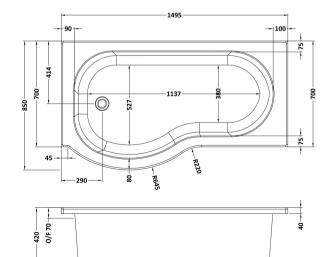
Sales Code: WBP1585L

Description: 1500 X 850 P Shape Bath Lh



Packaging Details

Barcode: 5056211822370



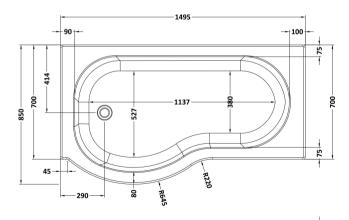
TECHNICAL DATA SHEET



Sales Code: WBP103

Description: 1500mm P Shaped Showerbath Lh







Product Dimensions			
Length (mm):	1500		
Width (mm):	850		
Depth (mm):	415		
Nett Weight (kg):	19		
Packaging Dimensions			
Length (mm):	1500		
Width (mm):	900		
Depth (mm):	415		
Gross Weight (kg):	19		
Packaging Data			
Box Colour:	Brown Card	lboard Sleeve	
Box Qty:	1		
Label Size:	х		
Label Colour:	White Labe	l	
Label Qty:			
Outer Box Dimensions (I	f Applicable)		
Length (mm):			
Width (mm):			
Height (mm):			
Gross Weight (kg):			
Barcode:	5055275824	4627	
Product Details			
Country of Origin:	Turkey		
Fitting Instruction:	No		
Certification:	FSC:	CE & UKCA:	
Material Colour Reference:			
Product Material:	Acrylic		
Material Thickness:			
Volume (Ltr):	164L		
Displaced Capacity:	94L		
Leg Set Included:	Not Applicable		
Waste Included:	Not Applicable		
Drilled/Undrilled:	Not Applicable		
Includes Grips:	Not Applicable		
Embossed:	Not Applica	ble	
No of Tapholes:			
Anti-Slip:	Not Applica	ble	

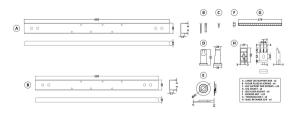
TECHNICAL DATA SHEET

ROXOR

Sales Code: WBL001

Description: Bath Leg Set





650		
650		
60		
2.5		
665		
55		
42		
2.5		
Brown Card	ooard Sleeve	
1		
100 x 50		
White Label		
2		
f Applicable)		
5056211809197		
Poland		
No		
FSC:	CE & UKCA:	
	650 60 2.5 55 42 2.5 Brown Cardl 1 100 x 50 White Label 2 f Applicable) 50562118093	650 60 2.5 665 55 42 2.5 Brown Cardboard Sleeve 1 100 x 50 White Label 2 f Applicable) 5056211809197 Poland No