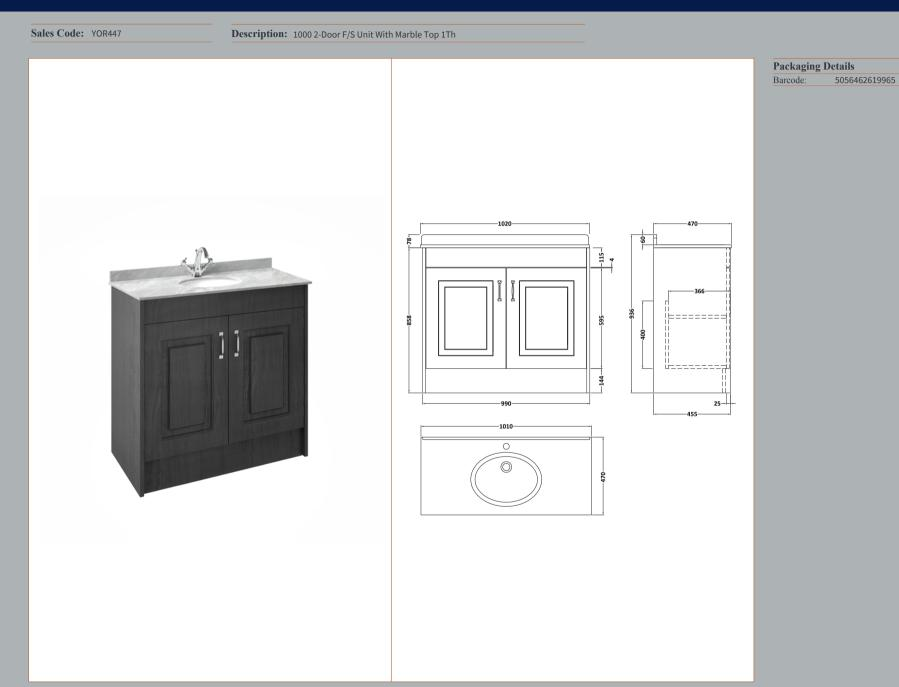
TECHNICAL DATA SHEET





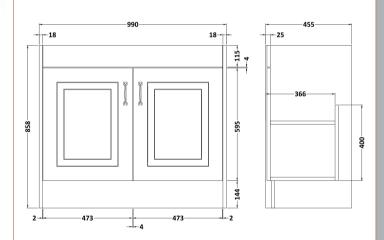
TECHNICAL DATA SHEET

ROXOR

Sales Code: OLF407

Description: 1000 2-Door Floor Standing Unit





Product Dimensions	
Height (mm):	858
Width (mm):	990
Depth (mm):	455
Nett Weight (kg):	33.5
Packaging Dimensions	
Height (mm):	895
Width (mm):	1010
Depth (mm):	480
Gross Weight (kg):	33.5
Packaging Data	
Box Colour:	Brown Cardboard Box
Box Qty:	1
Label Size:	100 x 50
Label Colour:	White Label
Label Qty:	2
Outer Box Dimensions (If A	Applicable)
Height (mm):	-FE
Width (mm):	
Depth (mm):	
Gross Weight (kg):	
Barcode:	5056211851462
Product Details	0000211001102
Country of Origin:	United Kingdom
Fitting Instruction:	United Kingdom No
CE & UKCA:	N/A
FSC Certified Materials:	Yes
Colour:	Royal Grey
Construction Method:	Cam & Wood Dowel
Construction Type:	Rigid
Cabinet Finish:	MFC Textured Woodgrain
Fascia Finish:	Mdf Vinyl Textured Woodgrain
Cabinet Thickness (mm):	18
Fascia Thickness (mm):	18
Drawer Included:	No
Drawer Type:	Not Applicable
No of Shelves:	1
Hinge Type:	110 Degree Inset Clip-On S/C
Hinge Included:	Yes
Adjustable Legs:	No
Fixings Included:	Yes
Handle Style:	Traditional
Waste Shroud:	No
Handle Included	Yes
Handle Type:	Strap

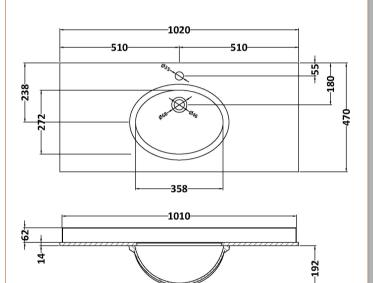
TECHNICAL DATA SHEET

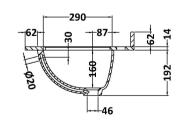
ROXOR

Sales Code: LOM247

Description: 1000 Rectangle Marble Top/Basin 1Th







Product Dime	isions	
Height (mm):	268	
Width (mm):	1020	
Depth (mm):	470	
Nett Weight (kg):		
Packaging Din	iensions	
Height (mm):	250	
Width (mm):	1100	
Depth (mm):	580	
Gross Weight (kg): 18.5	
Packaging Dat	a	
Box Colour:	White Cardboard Box	
Box Qty:	1	
Label Size:	100 x 50	
Label Colour:	White Label	
Label Qty:	2	
Outer Box Din	nensions (If Applicable)	
Height (mm):		
Width (mm):		
Depth (mm):		
Gross Weight (kg):	
Barcode:	5056211825753	
Product Detail	S	
Country of Origir	n: China	
Fitting Instruction		
Certification: CE	& UKCA: N/A WRAS: N/A WRAS No: N/A	
Product Material:	Vitreous China, Natural Marble	
Fixing Supplied:	No	
Pans/Bidets:	Trap Style: Not Applicable Includes Seat: Not Applicable	
Seats:	Seat Type: Not Applicable Material: Not Applicable	
	Function: Not Applicable Hinge Type: Not Applicable	
	Hinge Material: Not Applicable	
Cisterns:	Operating Type: Not Applicable Fittings: Not Applicable	
Cisteriis.	Lever Type: Not Applicable	
Basins:	Tap Hole: One Taphole Chain Stay Hole: No	
	Template: Not Applicable Waste Type Req: Slotted	
	Overflow Inc: Yes Overflow Cover: Yes	